Name: ____KEY____

November 2, 2006

The exam is open book and open notes. You may use your course text book and your notes and handouts for this class.

Problem 1. Change the following loop so that it will be executed at least once

```
Do While continue = "yes"
    answer = InputBox(" Do you want to continue? (Y or N)")
    If UCase(answer) = "Y" Then
        continue = "Yes"
    Else
        continue = "No"
    End If
Loop
```

ANSWER:

```
Do
    answer = InputBox(" Do you want to continue? (Y or N)")
    If UCase(answer) = "Y" Then
        continue = "Yes"
    Else
        continue = "No"
    End If
Until continue = "yes"
```

Problem 2. In a - d below, replace each phrase containing Until with as equivalent phrase containing While, and vice versa.

a. Until a = "Bob" ____While a <> "Bob"_____

b. While a <> "" ____ Until a = ""____

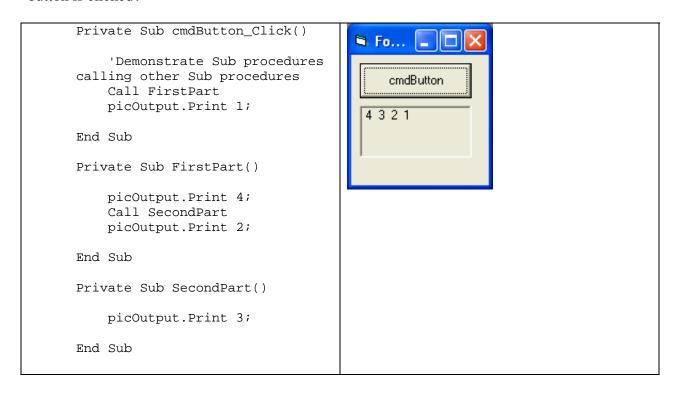
c. Until (a = "") Or (n = 0) ____While (a <> "") Or (n <> 0))_____

d. Until Not (n = 0) _____ While (n = 0) _____

Name: ___KEY____

November 2, 2006

Problem 3. What is displayed in the picture box by the following code when the command button is clicked?



Problem 4. Find the errors?

```
Private Sub cmdDisplay_Click()
    Dim word As String, number As Single
    word = "seven"
    number = 7
    Call Display(word, number)

End Sub

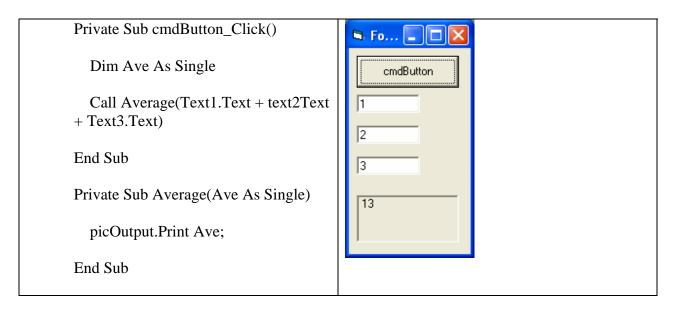
Private Sub Display(num As Single, term As String)
    picOutput.Print num; term

End Sub
```

ANSWER: Data types are switched between main program (word As String, number As Single) and Sub Display (num As Single, term As String)

| Vame: | KEY |
|-------|------|
| vame: | NE I |

Problem 5. Write a program that gets three numbers from three text boxes as input and displays the average of the three numbers. The output should be produced by a call to a Sub Procedure named *Average*.



Problem 6. Determine the output displayed in the picture box when the command button s clicked.

```
Private Sub cmdButton Click()
                                     ■ Fo... -
    Dim amt1 As Integer, amt2 As
                                         cmdButton
Integer
    amt1 = 1
                                      1 2
2 1
2 1
    amt2 = 2
    picOutput.Print amt1; amt2
    Call Swap(amt1, amt2)
    picOutput.Print amt1; amt2
End Sub
Private Sub Swap(num1 As
Integer, num2 As Integer)
    Dim temp As Integer
    temp = num1
    num1 = num2
    num2 = temp
    picOutput.Print num1; num2
End Sub
```

Problem 7. Find the errors.

```
Private Sub cmdButton_Click()

Dim a As Single, b As Single, c As Single
a = 1
b = 2
Call Sum(a, b, c)
picOutput.Print "The sum is"; c

End Sub

Private Sub Sum(x As Single, y As Single)

Dim c As Single
c = x + y

End Sub
```

ANSWER: Sub does not have same number of arguments as Call statement

Problem 8. Determine the output displayed in the picture box when the command button is clicked.

```
Private Sub cmdButton_Click()

   Dim acres As Single
   'acres - Number of acres in a parking lot
   acres = 5
   picOutput.Print "You can park about"; Cars(acres); "cars."

End Sub

Private Function Cars(x As Single) As Single
   'parking cars
   Cars = 100 * x
End Function
```



| Name: | KEY |
|--------|--------|
| vaine. | 1717.1 |

Problem 9. Construct a user-defined function to carry out the primary task(s) of a program to determine the number of square centimeters (sq. cm.) of tin needed to make a tin can (include the top, bottom and sides of the can in your calculation). Write a program that gets the radius and height of a tin can (in centimeters) from text boxes as input, uses a function to compute the sq. cm. of tin needed, and displays the number of square centimeters required to make the can.

```
Private Sub cmdButton_Click()
          Dim r As Single, h As Single
          r = TxtRadius.Text
          h = txtHeight.Text
      End Sub
      Private Function
      End Function
ANSWER
      Private Sub cmdButton_Click()
          Dim r As Single, h As Single
          r = TxtRadius.Text
          h = txtHeight.Text
          picOutput.Print Area(r, h)
      End Sub
      Private Function Area(r as single, h as single)
            Area = 2*3.14159*r^2+2*3.14159*r*h
      End Function
```

Problem 10. In (a) and (b) below, determine the output displayed in the picture box when the command button is clicked.

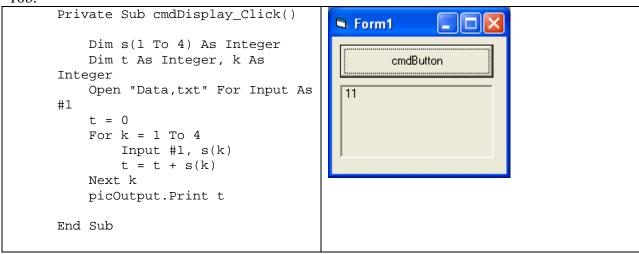
10a.

```
Private Sub cmdDisplay_Click()

Dim a(1 To 20) As Integer
a(5) = 1
a(10) = 2
a(15) = 7
picOutput.Print a(5) + a(10)
picOutput.Print a(5 + 10)
picOutput.Print a(20)

End Sub
```

10b.



Assume that the file Data.txt contains the following entries: 3, 5, 2, 1

Problem 11. Identify the error(s).

```
a.
    Private Sub cmdDisplay_Click()
    Dim p(1 To 100) As Single
    Dim i As Integer
    For i = 1 To 200
        p(i) = i / 2
    Next i

End Sub
```

ANSWER: When the index i gets to 101 there will be an error.

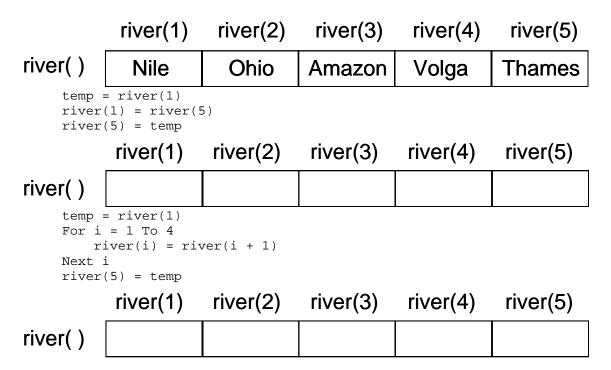
```
b.
    Private Sub cmdDisplay_Click()
    Dim a(1 To 10) As Single
    Dim i As Integer, k As Integer
    Open "Data.txt" For Input As #1
    For i = 1 To 9
        Input #1, a(i)
    Next i

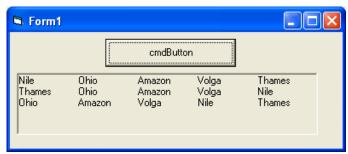
    For k = 1 To 9
        a(k) = a(5 - k)
    Next k
```

Assume that the file Data.txt contains the following entries: 1, 2, 3, 4, 5, 6, 7, 8, 9

Answer: A is declared (1-10) and the last loop will access A(0) to A(-4).

Problem 12. Assuming that the array river() is as shown below, fill in the empty rectangle to illustrate the progressing status of river() after the execution of each programming statement..





Problem 13. In the following, write a line of code or program segment to complete the stated task.

a. Inside a Sub Procedure, dimension a string array bestPicture() to have subscripts ranging from 1993 to 2003.

Dim bestPicture(1993 to 2003) as String

b. The arrays a() and b() have been dimensioned to have range 1 to 4, and values have been assigned to a(1) through a(4). Store the values in b() in reverse order.

For
$$i = 1$$
 to 4

$$b(5 - i) = a(i)$$
Next

End Function

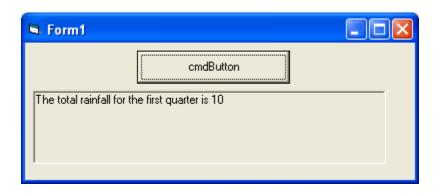
November 2, 2006

13c. Given two arrays p() and q(), each with range 1 to 20, compute the sum of the products of the corresponding array elements, that is,

$$\begin{aligned} p(1)*q(1) + p(2)*q(2) + p(3)*q(3) + \dots + p(20)*q(20) \\ sum &= 0 \\ For \ I &= 1 \ to \ 20 \\ sum &= sum + p(i)*q(i) \\ Next \end{aligned}$$

Problem 14. Determine the output displayed in the picture box when the command button is clicked.

```
Private Sub cmdDisplay_Click()
    Dim rainfall(1 To 12) As Single
    rainfall(1) = 2.4
    rainfall(2) = 3.6
    rainfall(3) = 4.0
    rainfall(4) = 5.0
    picOutput.Print "The total rainfall for the first quarter is";
    picOutput.Print Total(rainfall(), 3)
End Sub
Private Function Total(rainfall() As Single, n As Integer) As Single
    Dim sun As Single, i As Integer
    Sum = 0
    For i = 1 To n
        Sum = Sum + rainfall(i)
    Next i
    Total = Sum
```



Problem 15. Identify the error(s).

```
a.
      Private Sub cmdDisplay_click()
          Dim city(1 To 5) As String
          Call Assign(city())
          picOutput.Print city
      End Sub
      Private Sub Assign(town() As String)
          town(1) = "Chicago"
      End Sub
      ANSWER: No array element is identified in the print statement.
15b.
      Private Sub cmdDisplay_click()
          Dim hue(0 To 15) As stinrg
          hue(1) = "Blue"
          Call Favorite(hue())
      End Sub
      Private Sub Favorite(tone() As String)
          tone(1) = hue(1)
          picOutput.Print tone
      End Sub
```

Answer: Keyword "string" misspelled as "stinrg"; hue() not declared in Sub Favorite; need to know which element of tone() to print.

Problem 16. Find the error in the program and make the necessary changes in the program to correctly perform the intended task.

```
Private Sub cmdDisplay_click()
          Dim i As Integer
          Dim a(1 To 10) As Integer
          Dim b(1 To 10) As Integer
          For i = 1 To 10
              a(i) = i^2
          Next i
          Call CopyArray(a(), b())
          picOutput.Print b(10)
      End Sub
      Private Sub CopyArray(a() As Integer, b() As Integer)
          'Place a's in b's
          b() = a()
      End Sub
ANSWER:
      Private Sub CopyArray(a() As Integer, b() As Integer)
          'Place a's in b's
          Dim i As Integer
          For i = 1 To 10
              b(i) = a(i)
          Next
      End Sub
```

Problem 17. Write a procedure to perform the following task. Given an array declared with the statement

```
Dim a(1 To 10, 1 To 10) As Single
```

Set the entries in the jth column to j for j = 1, 2, ..., 10.